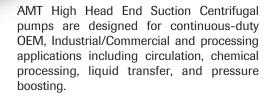
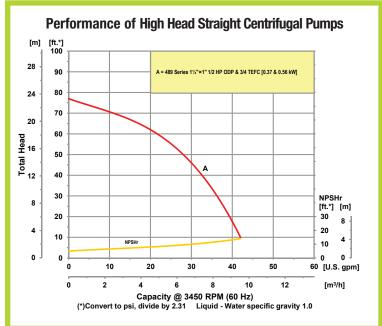


- 300 Series Investment Cast Stainless Steel, Cast Bronze and Cast Iron Construction with Stainless Steel Impeller
- Viton® Mechanical Seal and O-Ring with Stainless Steel and Bronze Models
- Buna-N Mechanical Seal and O-Ring with Cast Iron Models
- Optional Silicon Carbide
 Mechanical Seals Available
- Discharge Port Rotates in 90° Increments
- 489 Series: 1-1/4" x 1" Ports
- Maximum Flow 42 GPM
- Maximum Head 77 Ft. (33 PSI)



These heavy duty high pressure pumps are available in a variety of construction and seal materials to meet your specification. Pull-from-rear design for easy servicing without disturbing any piping. Closed impeller maximizes performance. Pumps are close coupled to Totally Enclosed Fan Cooled (TEFC) or Open Drip Proof (ODP) motors. Pumps are not self-priming and require flooded suction.





400 Spring Street • Royersford, PA 19468 USA

Pump Dimensional & Specification Data

Model ‡	Curve	НР	PH	ENC	Voltage @ 60 Hz +	Full Load Amps		DIS*	A**	B**	C**	D	E	F	L**	W**	Н	‡ Ship Wt. (Lbs.)
4893		1/2	1	ODP	115/230	10/5	11/4	1	N/A	5.1 [13.0]	7.4 [18.9]	0.2 [0.6]	2.1 [5.3]	3.3 [8.5]	14.0 [35.5]	8.2 [20.8]	8.6 [21.8]	43
489C	Α	3/4	1	TEFC	115/230	9/5	11/4	1	5.4 [13.8]	5.1 [13.0]	7.4 [18.9]	0.2 [0.6]	2.1 [5.3]	3.3 [8.5]	14.7 [37.3]	10.0 [25.4]	8.6 [21.8]	51
489D		3/4	3	TEFC	230/460	3/2	11/4	1	5.4 [13.8]	N/A	7.4 [18.9]	0.2 [0.6]	2.1 [5.3]	3.3 [8.5]	14.2 [36.0]	10.0 [25.4]	8.6 [21.8]	43

^(*) Standard NPT (Female) pipe thread.

Maximum Solids Handling Capacity: 1/8" Diameter

- (**) This dimension may vary due to motor manufacturer's specifications.
- (+) 3-Phase motors can also operate on 50 Hz. (This will change full load amps, service factor and RPM)
- NOTE: Dimensions are in inches (centimeters) and have a tolerance of $\pm 1/4$ ".
- NOTE: Electric supply for ALL motors must be within $\pm 10\%$ of nameplate voltage rating (e.g. 230V $\pm 10\%$ = 207 to 253).

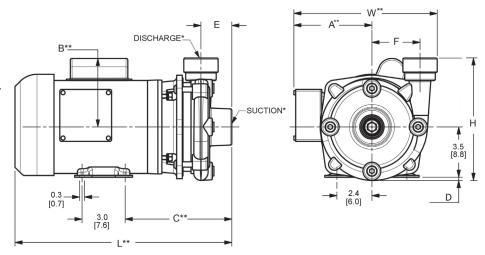
‡ When Ordering, Add the Correct (-9X) Suffix to Model Number Indicating Material Selection (Ex. 4893-95)

(-95) Cast Iron Construction with **Buna-N Seals**

(-97) Cast Bronze Construction with Viton® Seals

XSS (-98) Cast Stainless Steel Construction with Viton® Seals

(All Models Come Standard with Stainless Steel Impeller)



Standard Features

- · Stainless Steel, Bronze and Cast Iron Construction
- Buna-N or Viton® Mechanical Seal and O-ring, Depending on Model
- Optional Silicon Carbide Mechanical Seals Available
- · Stainless Steel Motor Shaft and Hardware
- NEMA TEFC Single or Three Phase 3450 RPM Motors, Optional ODP Motors Available
- NEMA Base Mounted Motor

- · Stainless Steel Impeller
- Discharge Rotates in 90° Increments
- · Maximum Working Pressure 150 PSI
- Maximum Temperature
 - 200° F ◆ Viton®
 - ◆ Buna-N 180° F
- (4) Front Drain Plugs, Located 90° Apart
- QSP Quick Ship Pump for Many Models

Hazardous Duty/Xplosion Proof motors available from stock ranging from 1 to 10 HP; CALL FOR QUOTATION & LEAD TIME!



400 Spring Street • Royersford, PA 19468 USA

www.amtpump.com • 888-amt-pump (268-7867) The Gorman-Rupp Company reserves the right to discontinue any model or change specifications at any time without incurring any obligation

